

Single Ratchet Upright Kit, 9", Black



PRODUCT WEIGHT
3.1 LBS

WIDTH x DEPTH x HEIGHT

3.8" x 2.3" x 9"

CAPACITY

N/A

COLOR

ALL BLACK

CATALOG NUMBER

RSK1AB

PRODUCT FEATURES

Galvannealed steel 9" uprights fully plastisol coated with integrated ratchet strap for PROFILE™ HD Utility and combo ladder racks. Works on all vehicle platforms. Works with all conduit kits and rear rollers.

Utility style ladder racks are not recommended for medium and high roof vehicles!

Please refer to OEM specific mounting kit and rail kit for additional information on compatible accessories.

SEE PAGE 2 FOR APPLICATION NOTES AND ACCESSORIES, OTHER PRODUCTS THAT WORK WITH THIS UNIT.

PAGE 1 of 2

The information contained in this document is the sole property of ADRIAN STEEL COMPANY. ADRIAN STEEL COMPANY retains the right to modify and/or change the product of its design at any time without prior notification.



CATALOG NUMBER RSK1AB

PRODUCT APPLICATION

This product is for PROFILE™ HD Utility and combo ladder racks. Works on all vehicle platforms. Utility style ladder racks are not recommended for medium or high roof vehicles!

ACCESSORIES THAT WILL WORK WITH THIS PRODUCT

CATALOG NUMBER

DESCRIPTION

2BARB 2-Crossbar Kit, 68", Black, Full Size Van

2BARCB 2-Crossbar Kit, 58", Black, Minivan

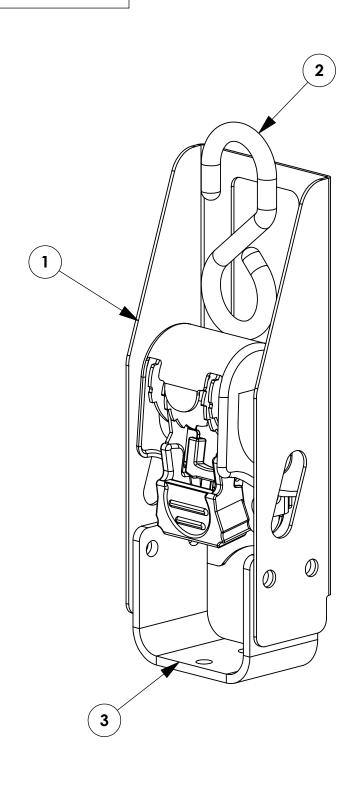
1BARB Single Crossbar Kit, 68", Black, Full Size Van

1BARCB Single Crossbar Kit, 58", Black, Minivan

2BARTOPB 2-Crossbar Kit, 48", Black, Multiple Pickups

1BARTOPB Single Crossbar Kit, 48", Black, Multiple Pickups

INSTR. : 64634	<i>PG:</i> 1	REV:	ITEM NO.	PART NUMBER	DESCRIPTION	
		1	64198-B	UTILITY,UPRIGHT,RATCHET,B	1	
PART NUMBER: RSK1B			2	60503	RATCHET STRAP RETRACT1X72	1
PART • UTILITY,RATCHET KIT, 1B			3	65120-W	utility,upr mount brkt,w	1
DESC. UTILITY, RATCHET KIT, 1B						



GET TO KNOW THE VEHICLE - AT THE BEGINNING OF ANY INSTALLATION, CHECK THE LOCATION OF THE FUEL TANK, FUEL LINES, BRAKE LINES, HIGH VOLTAGE BATTERIES AND WIRING HARNESSES TO AVOID INJURY OR PROPERTY DAMAGE FROM TOOL CONTACT.

SEAL ALL EXTERIOR HOLES - ALL INSTALLATION HOLES SHOULD BE SEALED WITH BUTYL TAPE OR SILICON TO PREVENT WATER AND EXHAUST GASES FROM ENTERING THE VEHICLE.

CONTROL DRILL DEPTH - TO AVOID DAMAGE TO THE VEHICLE, USE A DRILL STOP OR CLEARED STEP BIT WHEN DRILLING INSTALLATION HOLES.

ALWAYS ADD PRIMER - WHEN ADDING INSTALLATION HOLES BE SURE TO USE A SELF-ETCHING PRIMER TO PREVENT CORROSION, FASTENER FAILURE AND INJURY.

MOUNTING POINTS MUST HAVE METAL-TO-METAL CONTACT - USE PROVIDED MOUNTING SPACERS TO ACCOMMODATE FOR VEHICLE FEATURES, CARPET OR SUBFLOORS.

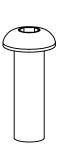
PROVIDE CLEARANCE FOR SPACERS - IF THE INSTALLATION VEHICLE CONTAINS A CARPET OR SUBFLOOR, USE A 1-3/16" DIAMETER CARPET CUTTER (P/N: 31183-0) AT ALL MOUNTING LOCATIONS TO OPEN UP ROOM FOR SPACERS.

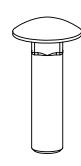
CHECK SPACER ORIENTATION - BE SURE THAT THE INDENT IN THE SPACER COVERS THE PLUSNUT HEAD; THIS ENSURES THE MOST METAL-TO-METAL CONTACT AND REDUCES VIBRATION.

PLUSNUT INSTALLATION - A PLUSNUT GUN IS RECOMMENDED FOR PLUSNUT INSTALLATION FOR ITS PRODUCTION SPEED. HOWEVER, A PLUSNUT SETTING TOOL CAN ALSO BE USED (P/N: 22200-0).

THRU-BOLT CLEARANCE - WHEN USING A THRU-BOLT AT ANY MOUNTING LOCATION, BE SURE THAT YOUR HOLE HAS 1/16" CLEARANCE.

FASTENERS USED





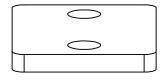


FAS0813 5/16-18x1.0 SS BHCS SCREW QTY: 8


FAS0812 5/16-18X1.25 SS CRG BOLT QTY: 2

FAS0552 5/16 SS FLAT WASHER QTY: 14

FAS0248 5/16-18 SS NLK HEX NUT QTY: 8

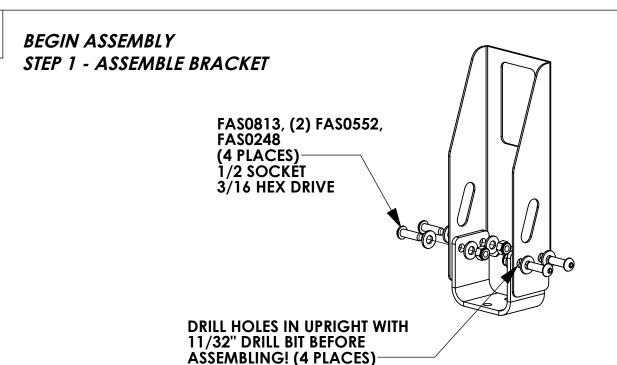






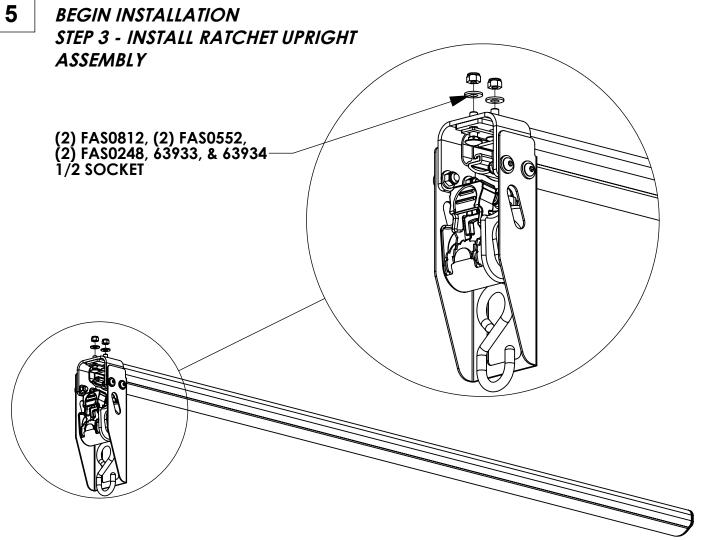
63934 UTILITY, BOLT PLATE QTY: 1





FASO813, (2) FASO552, FASO248 (2 PLACES) 1/2 SOCKET 3/16 HEX DRIVE DRILL HOLES IN UPRIGHT WITH 11/32" DRILL BIT BEFORE ASSEMBLING! (2 PLACES)





NOTE: CROSSBOW AND RATCHET UPRIGHT ASSEMBLY ARE SHOWN INVERTED FOR VISUAL PURPOSES

CONTINUE INSTALLATION WITH THE MOUNTING KIT INSTRUCTIONS