

## Mounting Roof Rail Kit, Multiple Pickups

PRODUCT WEIGHT
4.2 LBS

**HEIGHT OFF ROOF** 

**SEE TABLE BELOW** 

**CAPACITY** 

REFER TO OEM'S RECOMMENDED LOAD RATING

COLOR

**RAW** 

**CATALOG NUMBER** 

RRKSBTOP

#### **PRODUCT FEATURES**

Short bed pickups with topper aluminum mounting roof rail kit for the PROFILE™ HD Utility, Grip-Lock, ProLift, and combo ladder racks. Mounting kit works on ARE toppers. Must be mounted to the topper's welded in reinforcement plates.

Utility and Grip-Lock racks are not recommended for medium or high roof vehicles!

SEE PAGE 2 FOR APPLICATION NOTES AND ACCESSORIES, OTHER PRODUCTS THAT WORK WITH THIS UNIT.

#### PAGE 1 of 3

The information contained in this document is the sole property of ADRIAN STEEL COMPANY. ADRIAN STEEL COMPANY retains the right to modify and/or change the product of its design at any time without prior notification.



#### **CATALOG NUMBER**

#### **RRKSBTOP**

#### PRODUCT APPLICATION

# This product is designed to be installed on pickups with ARE toppers. HD Utility and Grip-Lock racks are not recommended for medium or high roof vehicles!

#### ACCESSORIES THAT WILL WORK WITH THIS PRODUCT

CATALOG NUMBER	DESCRIPTION	CATALOG NUMBER	DESCRIPTION
2BARTOPB	2-Crossbar Kit, 48", Black, Multiple Pickups	ULSKAB	Single Ladder Stop Kit, Black
2BARTOPW	2-Crossbar Kit, 48", White, Multiple Pickups	4UPK4AB	4" Upright Kit, 4-Pack, Black
2BARCB	2-Crossbar Kit, 48", Black, Minivan	4UPK2AB	4" Upright Kit, 2-Pack, Black
2BARCW	2-Crossbar Kit, 48", White, Minivan	6UPK4AB	6" Upright Kit, 4-Pack, Black
1BARTOPB	Single Crossbar Kit, 48", Black, Multiple Pickups	6UPK2AB	6" Upright Kit, 2-Pack, Black
1BARTOPW	Single Crossbar Kit, 48", White, Multiple Pickups	9UPK4AB	9" Upright Kit, 4-Pack, Black
1BARCB	Single Crossbar Kit, 48", Black, Minivan	9UPK2AB	9" Upright Kit, 2-Pack, Black
1BARCW	Single Crossbar Kit, 48", White, Minivan	RSK1AB	Single Ratchet Upright Kit, 9", Black
URMBK4B	Mounting Bracket Kit, 4-Pack, Black, Multiple Vehicles	URMBK4W	Mounting Bracket Kit, 4-Pack, White, Multiple Vehicles
URMBK2B	Mounting Bracket Kit, 2-Pack, Black, Multiple Vehicles	URMBK2W	Mounting Bracket Kit, 2-Pack, White, Multiple Vehicles
GL-64DS	Driver Side Grip-Lock Ladder Rack, 64"	SDPL64PS-B	Driver Side Single Drop ProLift Ladder Rack, 64"
GL-64PS	Passenger Side Grip-Lock Ladder Rack, 64"	SDPL64DS-B	Passenger Side Single Drop ProLift Ladder Rack, 64"
GL-642	Double Side Grip-Lock Ladder Rack, 64"	SDPL642-B	Double Side Single Drop ProLift Ladder Rack, 64"
GL-64DS-B	Driver Side Grip-Lock Ladder Rack, 64", Black	SDPL64PS-B	Driver Side Single Drop ProLift Ladder Rack, 64", Black
GL-64PS-B	Passenger Side Grip-Lock Ladder Rack, 64", Black	SDPL64DS-B	Passenger Side Single Drop ProLift Ladder Rack, 64", Black
GL-642-B	Double Side Grip-Lock Ladder Rack, 64", Black	SDPL642-B	Double Side Single Drop ProLift Ladder Rack, 64", Black

### **Continued on Page 3**

#### PAGE 2 of 3



#### CATALOG NUMBER

#### **RRKSBTOP**

#### PRODUCT APPLICATION

# This product is designed to be installed on pickups with ARE toppers. HD Utility and Grip-Lock racks are not recommended for medium or high roof vehicles!

#### ACCESSORIES THAT WILL WORK WITH THIS PRODUCT

CATALOG NUMBER	DESCRIPTION	CATALOG NUMBER	DESCRIPTION
DDPL64PS	Driver Side Double Drop ProLift Ladder Rack, 64"	DSPL64PS	Driver Side Double Stack ProLift Ladder Rack, 64"
DDPL64DS	Passenger Side Double Drop ProLift Ladder Rack, 64"	DSPL64DS	Passenger Side Double Stack ProLift Ladder Rack, 64"
DDPL642	Double Side Double Drop ProLift Ladder Rack, 64"	DSPL642	Double Side Double Stack ProLift Ladder Rack, 64"
DDPL64PS-B	Driver Side Double Drop ProLift Ladder Rack, 64", Black	DSPL64PS-B	Driver Side Double Stack ProLift Ladder Rack, 64", Black
DDPL64DS-B	Passenger Side Double Drop ProLift Ladder Rack, 64", Black	DSPL64DS-B	Passenger Side Double Stack ProLift Ladder Rack, 64", Black
DDPL642-B	Double Side Double Drop ProLift Ladder Rack, 64", Black	DSPL642-B	Double Side Double Stack ProLift Ladder Rack, 64", Black

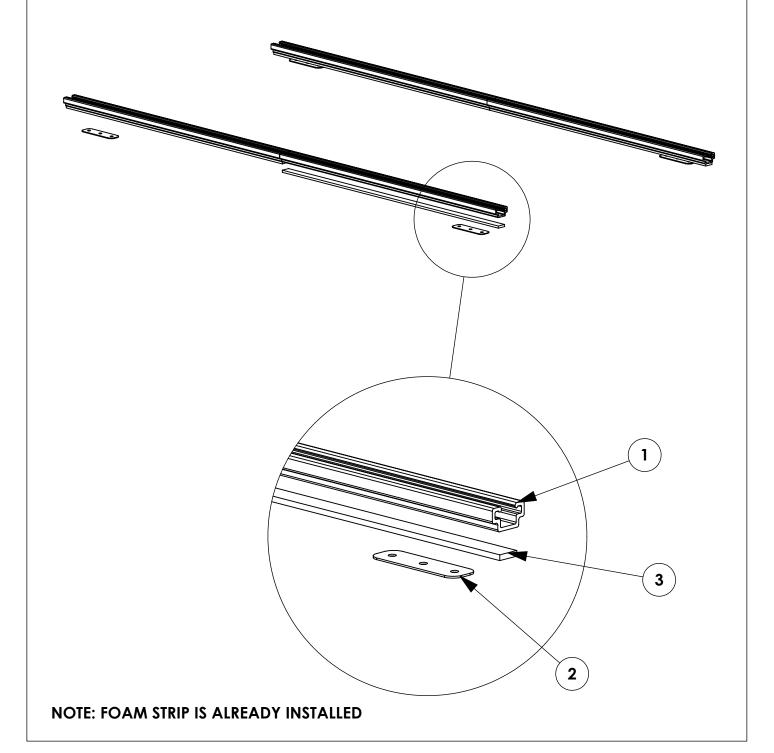
#### LADDER RACK HEIGHTS MEASURED FROM ROOF OF VEHICLE

CONFIGURATION	RACK HEIGHT	
Base Rack	6.6"	
Base + Ladder Stop	12.1"	
Base + 4" Uprights	10.1"	
Base + 6" Uprights	12.1"	
Base + 9"/Ratchet Uprights	15.1"	
Base + Grip-Lock	13.3"	
Base + Single Stage Drop ProLift	Coming Soon	
Base + Double Stage Drop ProLift	14.0"	
Base + Double Stack	Coming Soon	

INSTR. : 66069	PG: ◢	REV:	ITEM NO.	PART NUMBER	DESCRIPTION	QTY.
NUMBER • OOO7	1	A	1	66194	ROOF RAIL, SB TOPPER	4
PART RRKSBTOP		2	66056	UTILITY,TOP SUPPORT PLATE	4	
DADT			3	63390	FOAM TAPE 1/4X2X120'TB	2

PART • ROOF RAIL KIT, SB TOPPER

### NOTE: THIS INSTRUCTION IS VALID FOR RRKLBTOP



CONTACT.

GET TO KNOW THE VEHICLE - AT THE BEGINNING OF ANY INSTALLATION, CHECK THE LOCATION OF THE FUEL TANK, FUEL LINES, BRAKE LINES, HIGH VOLTAGE BATTERIES AND WIRING HARNESSES TO AVOID INJURY OR PROPERTY DAMAGE FROM TOOL

**SEAL ALL EXTERIOR HOLES** - ALL INSTALLATION HOLES SHOULD BE SEALED WITH BUTYL TAPE OR SILICON TO PREVENT WATER AND EXHAUST GASES FROM ENTERING THE VEHICLE.

CONTROL DRILL DEPTH - TO AVOID DAMAGE TO THE VEHICLE, USE A DRILL STOP OR CLEARED STEP BIT WHEN DRILLING INSTALLATION HOLES.

**ALWAYS ADD PRIMER** - WHEN ADDING INSTALLATION HOLES BE SURE TO USE A SELF-ETCHING PRIMER TO PREVENT CORROSION, FASTENER FAILURE AND INJURY.

MOUNTING POINTS MUST HAVE METAL-TO-METAL CONTACT - USE PROVIDED MOUNTING SPACERS TO ACCOMMODATE FOR VEHICLE FEATURES, CARPET OR SUBFLOORS.


PROVIDE CLEARANCE FOR SPACERS - IF THE INSTALLATION VEHICLE CONTAINS A CARPET OR SUBFLOOR, USE A 1-3/16" DIAMETER CARPET CUTTER (P/N: 31183-0) AT ALL MOUNTING LOCATIONS TO OPEN UP ROOM FOR SPACERS.

CHECK SPACER ORIENTATION - BE SURE THAT THE INDENT IN THE SPACER COVERS THE PLUSNUT HEAD; THIS ENSURES THE MOST METAL-TO-METAL CONTACT AND REDUCES VIBRATION.

**PLUSNUT INSTALLATION** - A PLUSNUT GUN IS RECOMMENDED FOR PLUSNUT INSTALLATION FOR ITS PRODUCTION SPEED. HOWEVER, A PLUSNUT SETTING TOOL CAN ALSO BE USED (P/N: 22200-0).

THRU-BOLT CLEARANCE - WHEN USING A THRU-BOLT AT ANY MOUNTING LOCATION, BE SURE THAT YOUR HOLE HAS 1/16" CLEARANCE.



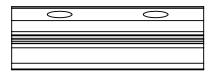




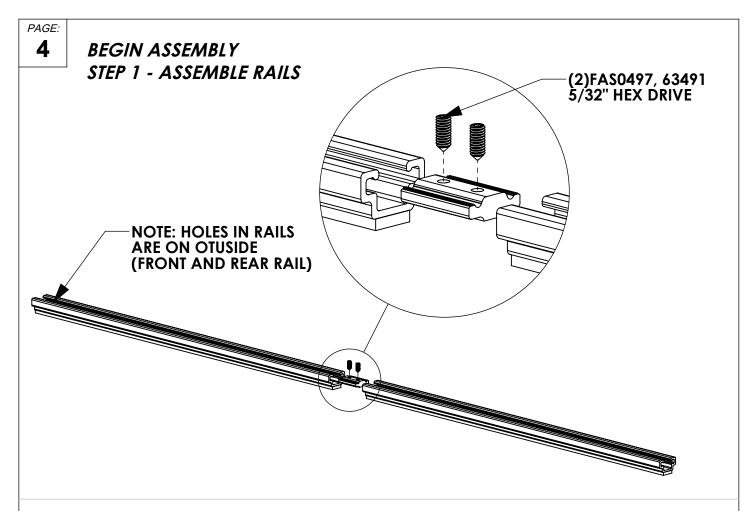
FAS0552 5/16 SS FLAT WASHER QTY: 16 FAS0497 5/16-18X.75 SS SET SCREW QTY: 8 FAS0242 5/16-18X1.5 SS HH SCREW QTY: 8



FAS0248 5/16-18 SS NLK HEX NUT QTY: 8



63491 RAIL CONNECTOR QTY: 2



### NOTES FOR INSTALLATION TO ROOF OF TOPPER

LOCATE THE REINFORCEMENT PLATES ON BOTH SIDES OF TOPPER (FRONT AND REAR).

MOUNTING HOLES IN RAILS NEED TO BE ABOVE THESE WHEN INSTALLED!!!



ENSURE HOLES ARE DRILLED SO FASTENERS CAN BE ACCESSED WHEN TIGHTENING!!!

## BEGIN INSTALLATION STEP 2 - MARK AND DRILL HOLES IN ROOF OF TOPPER

## SET RAILS ON ROOF, SPACE EVENLY ACROSS WIDTH OF TOPPER WITH MOUNTING HOLES ABOVE REINFORCEMENT PLATES

