

Metris Center Bow Add-On Kit

PRODUCT WEIGHT 6.0 LBS

WIDTH x DEPTH x HEIGHT

65" x 2" x 3"

CAPACITY

N/A

COLOR

Alum & Black

CATALOG NUMBER

1BMMGL

PRODUCT FEATURES

Center Bar Add-On Kit for Mercedes Metris Ladder Racks. For use with : 63-MM, 61-MM, and 2BMM Racks.

Aluminum construction with plastic Wear Insert for load protection.

This accessory allows use of 69-TCL14 Extension and also allows user to carry short Ladders that do not span the standard 2 Bows.

SEE PAGE 2 FOR APPLICATION NOTES AND ACCESSORIES, OTHER PRODUCTS THAT WORK WITH THIS UNIT.

PAGE 1 of 2

The information contained in this document is the sole property of ADRIAN STEEL COMPANY. ADRIAN STEEL COMPANY retains the right to modify and/or change the product of its design at any time without prior notification.



CATALOG NUMBER 1BMMGL

PRODUCT APPLICATION

This product is designed to fit the Mercedes Metris Ladder & Utility Racks.

ACCESSORIES THAT WILL WORK WITH THIS PRODUCT CATALOG NUMBER DESCRIPTION

61TCSSUR Utility Kit (Along with 1BMMGL Creates 3 Bar Utility Rack)

SPECIAL APPLICATION NOTES

PAGE 2 of 2




Introduction / Comments:

THIS KIT IS DESIGNED TO PROVIDE A MEANS TO CARRY SHORT STEP LADDERS ON THE 63-MM, 61-MM, AND 2BMM MERCEDES METRIS LADDER & UTILITY RACKS. BE SURE ANY LOAD OR LADDER IS PROPERLY SECURED TO THE RACK PRIOR TO MOVING VEHICLE.

Note:

It is advised that all fasteners used in this assembly and installation of this Rack should be checked for tightness at the following intervals: @ 2-weeks and again @ 6-weeks of operation. This preventive maintenance step must be completed to ensure your package gives you long service life.



ADRIAN STEEL COMPANY

WWW.ADRIANSTEEL.COM

906 JAMES STREET

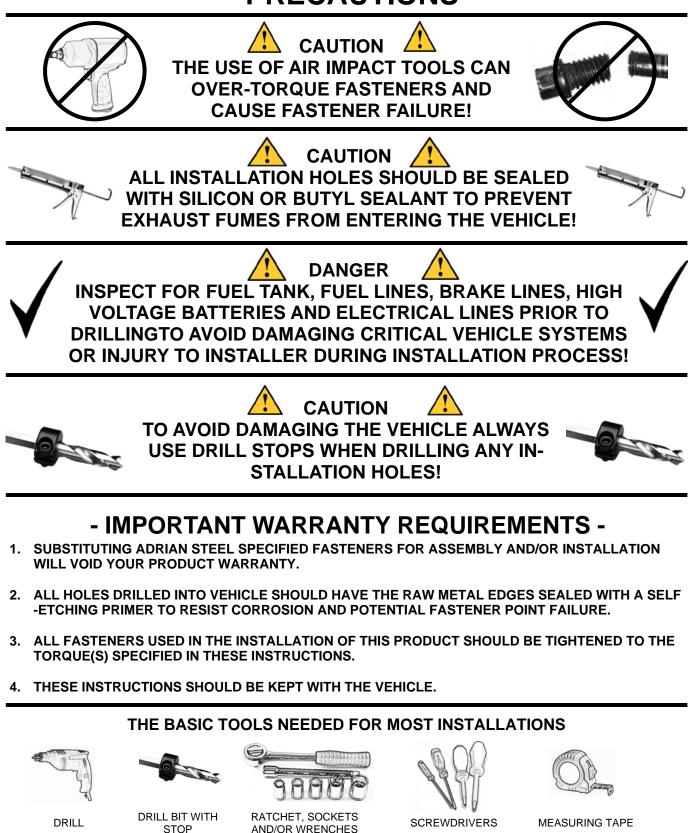
ADRIAN, MI 49221

800-677-2726



2





ADDITIONAL TOOLS MAY BE NEEDED FOR THIS INSTALLATION AND THEY WILL BE IDENTIFIED IN THE STEPS THAT FOLLOW.

ADRIAN STEEL COMPANY

WWW.ADRIANSTEEL.COM

906 JAMES STREET

ADRIAN, MI 49221

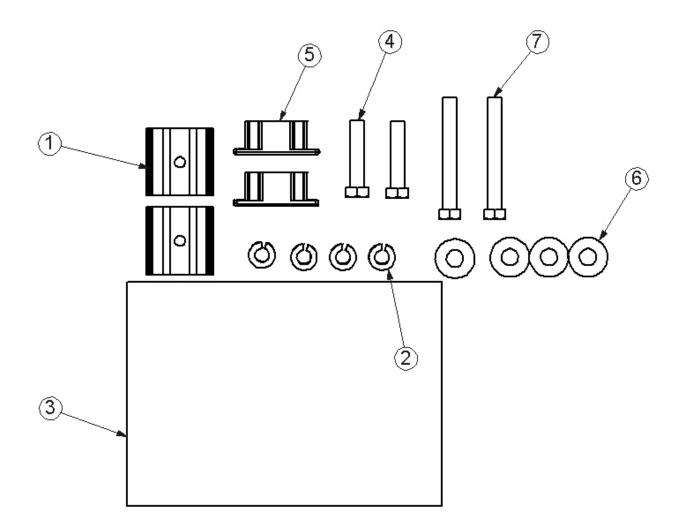
800-677-2726



3

BAG1BMMGL FASTENER BAG FOR 1BMMGL CENTER BOW KIT

ITEM NO.	PART NUMBER	DESCRIPTION	BAG1BMMGL/QTY.
1	35335-0	SLIDE	2
2	FAS0588	Washer, Lock, Split, 5/16, SS	4
3	BAG0507-A	5" x 7" 3MIL AUTOBAG	1
4	FAS0242	Screw, Hex Hd, 5/16-18x1.50 Stainless Steel	2
5	36496-0	END CAP	2
6	FAS0552	Washer, Flat, 5/16, SST	4
7	FAS0243	Screw, Hex Hd, 5/16-18x2.50 Stainless Steel	2



ADRIAN STEEL COMPANY

WWW.ADRIANSTEEL.COM

906 JAMES STREET

ADRIAN, MI 49221

800-677-2726

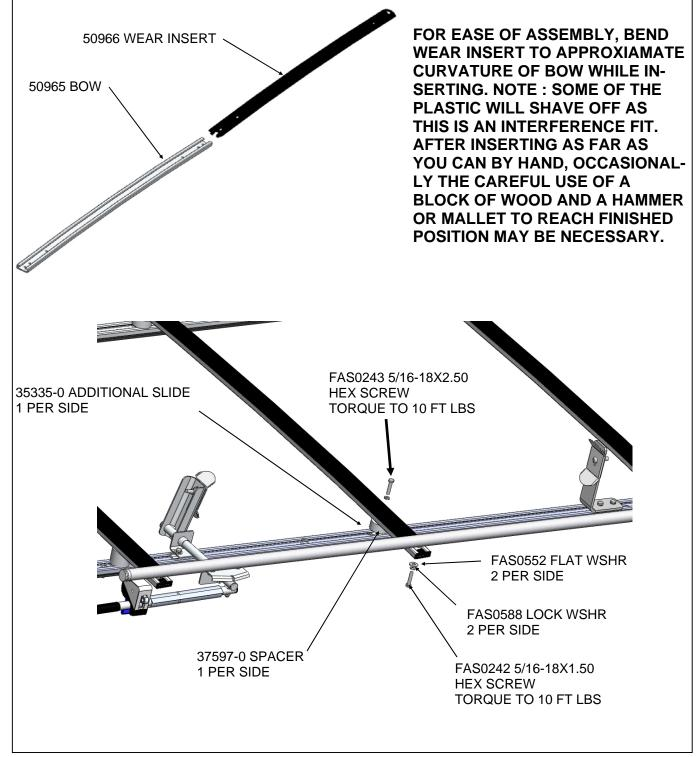


4

Cargo Management Solutions for Commercial Vehicles

ASSEMBLE CENTER BOW KIT

SLIDE WEAR INSERT INTO BOW UNTIL INNER HOLES ALIGN. ASSEMBLE ADDITIONAL SLIDE INTO EACH ROOF RAIL ASM NEAR CENTER OF RAIL. INSTALL SPACER BETWEEN BOW AND ROOF RAIL, FASTEN WITH FAS0243 SCREW WITH FAS0552 WASHER AND FAS0588 LOCK WASHER INTO SLIDE. ASSEMBLE CENTER BOW TO OUTER RAIL OF GRIP-LOCK RACK WITH FAS0242, FAS0552 AND FAS0588 WASHERS AS SHOWN, INTO RIVNUT IN OUTER RAIL. TORQUE TO SPEC.



ADRIAN STEEL COMPANY • WWW.ADRIANSTEEL.COM • 906 JAMES STREET • ADRIAN, MI 49221 • 800-677-2726